Stark County's Influenza Weekly Report



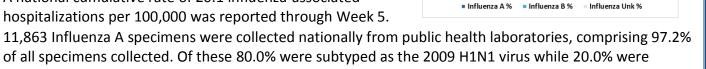
Week 5 (1/27/19-2/2/19)

During Week 5:

- Stark County had 17 influenza-associated hospitalizations.
- Nationally, 4 influenza-associated pediatric deaths were reported this week.
- 829 influenza A specimens were collected nationally from public health laboratories, 524 subtyped as the 2009 H1N1 virus, 282 subtyped as the H3 virus, and the remainder not subtyped.

So Far this Season:

- There have been 64 influenza-associated hospitalizations so far this season in Stark County.
 - Age range of 2 weeks to 85 years; median age 57.
- A national cumulative rate of 20.1 influenza-associated hospitalizations per 100,000 was reported through Week 5.



% of Specimens by Type Among Stark County

Reported Influenza Cases

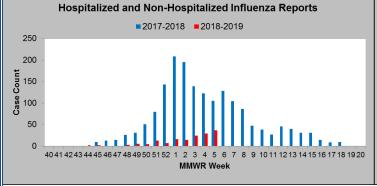
Nationally, 28 influenza-associated pediatric deaths have been reported this season.

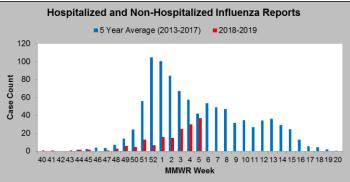
Viruses Circulating vs. Viruses in this Year's Vaccine

subtyped as the H3 virus.

- Nationally through Week 5, 689 Influenza A specimens were genetically or antigenically characterized.
 - There were 239 Influenza A (H3N2) viruses collected, a sample showing significant genetic diversity. 70.3% of those characterized matched the Influenza A (H3N2) component in this year's vaccine. There were 450 Influenza A (H1N1) viruses collected; 98.5% of those characterized matched the Influenza A (H1N1) component of this year's vaccine
- Nationally through Week 5, 80 influenza B specimens were genetically or antigenically characterized.
 - Of these, 33 were antigenically characterized from the Yamagata Lineage and 32 characterized from the Victorian Lineage. Of these specimens, 100% of the Yamagata Lineage matched the Influenza B component of the 2018-2019 vaccine and 71.4% of the specimens from the Victorian Lineage matched.

Graph 1: Hospitalized and Non-Hospitalized Influenza Cases Reported to the Local Health Department.

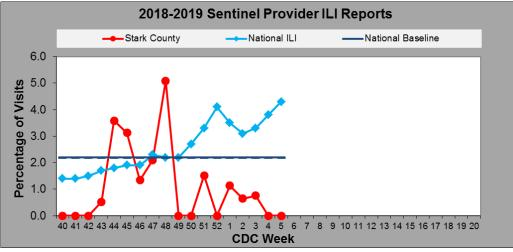




- There were 37 cases of hospitalized or non-hospitalized influenza reported during Week 5 in Stark County. Last year at the same time there were 106 cases reported.
- st All data presented in this weekly report are preliminary and may change as additional information is received.
- * Multiyear averages included in this weekly report do not include the 2009/2010 H1N1 season.

Graph 2: Sentinel Provider Reported Influenza Like Illness (ILI) in Stark County.

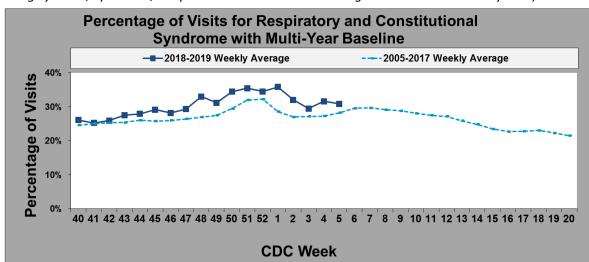
 During Week 5 the Stark County Sentinel Providers did not report visits for ILI. Nationally 4.3% of visits were for ILI. The national baseline is 2.2% of visits.



Graph 3: Emergency Department Visits for Respiratory and Constitutional Syndromes.

(Source: Health Monitoring Systems, EpiCenter, Hospital and Stat Care Patient Registration Surveillance System)

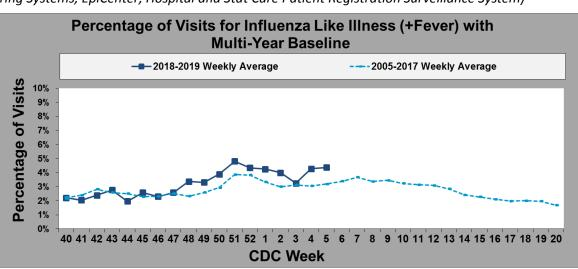
◆ ED and Stat Care visits for respiratory and constitutional decreased slightly but remained above the multi-year average.



Graph 4: Emergency Department (ED) Visits for Influenza Like Illness (+Fever).

(Source: Health Monitoring Systems, EpiCenter, Hospital and Stat Care Patient Registration Surveillance System)

◆ ED and Stat Care visits for ILI + Fever for MMWR Week 5 slightly increased and remained above the multi-year average.

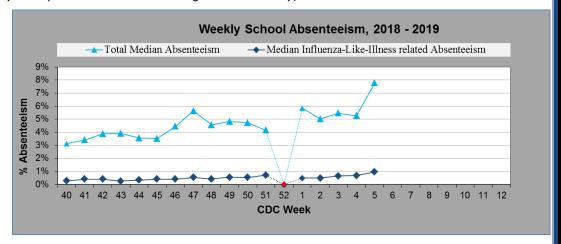


- * All data presented in this weekly report are preliminary and may change as additional information is received.
- * Multiyear averages included in this weekly report do not include the 2009/2010 H1N1 season.

Graph 5: Stark County School Absenteeism.

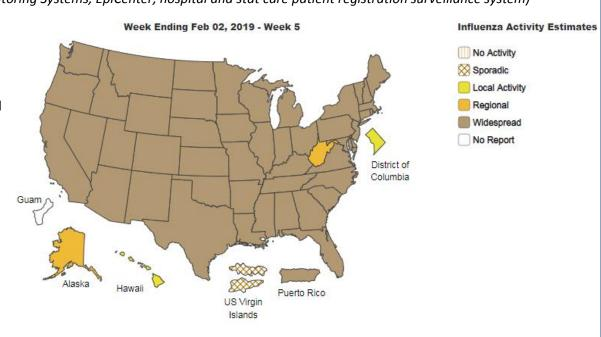
(Source: Voluntary reporting by multiple school districts throughout the county)

◆ During Week 5, there were 45 schools reporting absenteeism. Of those, a median of 7.78% of students were absent and a median of 0.96% due to ILI; this increase may have been due to weather.



<u>Map:</u> Weekly Geographic Influenza Activity Estimates Reported by State and Territorial Epidemiologists Syndromes. (Source: Health Monitoring Systems, EpiCenter, hospital and stat care patient registration surveillance system)

◆ During Week 5, Ohio reported widespread activity. 46 states also reported widespread influenza activity.





Alliance City Health
Department
cityofalliance.com/health



Promoting and Protecting Health Since 1849
Canton City Health
Department
cantonhealth.org



Massillon City Health
Department
massillonohio.com/health



Stark County Health Department starkhealth.org

- * All data presented in this weekly report are preliminary and may change as additional information is received.
- * Multiyear averages included in this weekly report do not include the 2009/2010 H1N1 season.